

"M100" Series (TTL), 5.0 VDC

High Reliability Hybrid Microcircuit Crystal Oscillators

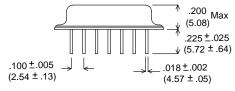
(Similar to M55310/08)

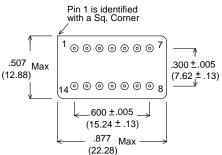
Features

- Ruggedized Crystal Mount
- Tristate Output Option
- 100% Screening Options
- Low Phase Noise
- Hermetically Sealed Metal Package
- ECCN: EAR99

Applications

- High Shock & Vibration Applications
- Navigation Systems
- Aerospace Instrumentation
- Industrial Controls
- Gun Launched Munitions





Dimensions: Inches (mm)



PIN#	FUNCTION		
1	OUTPUT		
2	CASE		
8	GND		
14	B+		
All Others	N/C		

Package Specifications & Outline:

• Header & Leads Material: Kovar

· Cover Material: Nickel

Rev 09/15

• Seal: Hermetic – Resistance Welded

• Weight: 4.0 Gms typical, 5.0 Gms Max.

• Thermal Resistance, Junction to Case (θ_{JC}): 22 °C / Watt

• Lead Soldering, Temp./Time: 260 °C, 10 Secs. Max.

• Header Finish: 100 to 250 µ inches nickel

Lead Finish: 50 to 80 μ inches gold over 100 to 250 μ inches nickel

Hot Solder Tinning per MIL-PRF-55310 is optional at additional cost.

Contact Xsis Electronics at xsis@xsis.com for any special requirements.

ORDERING INFORMATION (Please build your part number from options below):

5.0 V TTL, + 50 PPM over -55 °C to +125 °C, P/N EXAMPLE: M143 - 883B - 24.000 MHz Tristate Output, 883B Screening, 24.000 MHz 3 883B M 1 24.000 MHz Model # Output Frequency Frequency Stability **100% Screening Options Options** 883B = Mil - Screening 1 = +0.1%Operating Temp. Range H = HI-REL Screening $2 = \pm 500 PPM$ **Options** Blank = No Screening $3 = \pm 100 PPM$ $1 = 0^{\circ}C \text{ to} + 70^{\circ}C$ $4 = \pm 50 PPM$ $2 = -40^{\circ}C \text{ to} + 85^{\circ}C$ MIL Screening is same as $5 = \pm 20 PPM *$ 3 = -55 °C to +125 °C MIL-PRF-55310 Class B Screening $6 = \pm 10 \text{ PPM} *$ 4 = -55 °C to +105 °C 7 = +25 PPM* $5 = -40^{\circ}C \text{ to} + 95^{\circ}C$ HI-REL Screening is similar to $6 = -20^{\circ}C \text{ to} + 70^{\circ}C$ MIL-PRF-55310 Class S Screening

* Frequency Stability Options 5, 6 & 7 are not available for all operating temperature ranges.

Page 1 of 4



"M100" Series (TTL), 5.0 VDC

High Reliability Hybrid Microcircuit Crystal Oscillators (Similar to M55310/08)

Electrical Specifications:

Parameter	Specification Limits			
Output Frequency Range	60Hz - 60 MHz			
Frequency Accuracy at +25 °C	<u>+</u> 15 PPM			
Frequency Stability Vs Temperature	See Ordering Information on Page 1			
Operating Temperature Range	See Ordering Information on Page 1			
Supply Voltage (Vdd)	+ 5 VDC <u>+</u> 10%			
Input Current (no Load)	60.0 Hz - 5.0 MHz 30 mA Max. 5.1 MHz - 25 MHz 15 mA Max. 25.1 MHz - 40 MHz 25 mA Max. 40.1 MHz - 60 MHz 35 mA Max.			
Output Waveform	Square Wave, TTL Compatible			
Output Duty Cycle (at 1.4V Output Level)	60/40% Max.			
Output High Level	2.5 V Min.			
Output Low Level	0.5 V Max.			
Output Load	TTL, 10 Loads Max.			
Rise & Fall Times (Typical Load)	≤ 20 MHz 15 nS Max. > 20 MHz 5 nS Max. (0.8 to 2.0V Output Levels)			
Start-Up Time	< 10 MHz 15 mS Max. ≥ 10 MHz 10 mS Max.			
Phase Jitter (10 KHz - 20 MHz Integrated)	0.15 pS rms Typical			
Freq. Stability Vs Supply Voltage	<u>+</u> 4 PPM Max. for <u>+</u> 10% change in Supply Voltage			
Aging at 70 °C	± 3 PPM Max. first year, ± 2 PPM Max. per year thereafter			
Absolute Maximum Applied Voltage	+ 7 VDC			
Storage Temperature	-65 °C to +125 °C			

For special requirements, such as, tighter output symmetry, faster start-up time, PIND screening, etc., please contact Xsis Electronics at xsis@xsis.com or call us at 913-631-0448.

Rev 09 /15 Page 2 of 4



"M100" Series (TTL), 5.0 VDC

High Reliability Hybrid Microcircuit Crystal Oscillators (Similar to M55310/08)

Packaging: ESD protective conductive foam tray.

Thermal Characteristics:

Junction to case Thermal Constant (θ_{JC}): 22 °C / Watt Junction to Ambient (Device floating in free air) Thermal Constant (θ_{JA}): 85 °C / Watt

Hi-Rel Screening:

When HI-REL option is selected, Xsis Oscillators are subjected to 100% screening similar to Class "S" screening in accordance with MIL-PRF-55310. Refer to www.xsis.com for additional details about HI-REL screening.

Typical Phase Noise (dbc/Hz):

Output Frequency	10 Hz	100 Hz	1 KHz	10 KHz	100 KHz	1 MHz
10 MHz	-109	-140	-157	-162	-163	-164
25 MHz	-100	-127	-151	-158	-160	-162
50 MHz	-89	-117	-148	-157	-159	-160
96 MHz	-80	-107	-139	-151	-156	-158
100 MHz	-77	-104	-133	-145	-151	-155

Environmental Specifications:

M100 series oscillators are designed to meet or exceed the Environmental tests specified below. Customized screening and environmental testing are also available to meet your special requirements.

Test	Test Conditions
Vibration	0.06" DA, 30 G peak, 10 - 2000 Hz, MIL-STD-202, Method 204, Cond. G
Shock	1500 G, 0.5 mS, half-Sine, MIL-STD-883, Method 2002, Cond. B
Temperature Cycling	MIL-STD-883, Method 1010, Cond. C
Thermal Shock	MIL-STD-202, Method 107, Cond. B
Seal (Fine and Gross)	MIL-STD-883, Method 1014 Cond. A & C
Burn-in	160 Hours, 125 °C, Nominal Supply Voltage & Load
Frequency Aging	30 days at 70 °C, <u>+</u> 1.5 PPM Max.
Altitude	MIL-STD-202, Method 105, Cond. C
Constant Acceleration	MIL-STD-883, Method 2001, 5000 G
Moisture Resistance	MIL-STD-202, Method 106, Vibration Sub Cycle Omitted
Solderability	MIL-STD-202, Method 208
Resistance to Soldering Heat	MIL-STD-202, Method 210, Cond B. or C as applicable
Resistance to Solvents	MIL-STD-202, Method 215
Internal Water Vapor Content	MIL-STD-883, Method 1018
ESD Classification	MIL-STD-883, Method 3015, Class 1C, HBM 1000 to 1999
Moisture Sensitivity Level	J-STD-020, MSL=1

Rev 09/15 Page 3 of 4

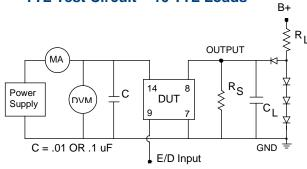


"M100" Series (TTL), 5.0 VDC

High Reliability Hybrid Microcircuit Crystal Oscillators

(Similar to M55310/08)

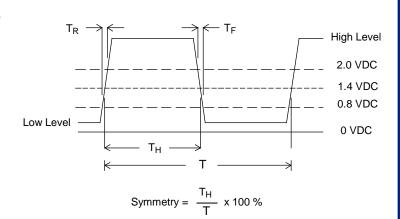
TTL Test Circuit – 10 TTL Loads



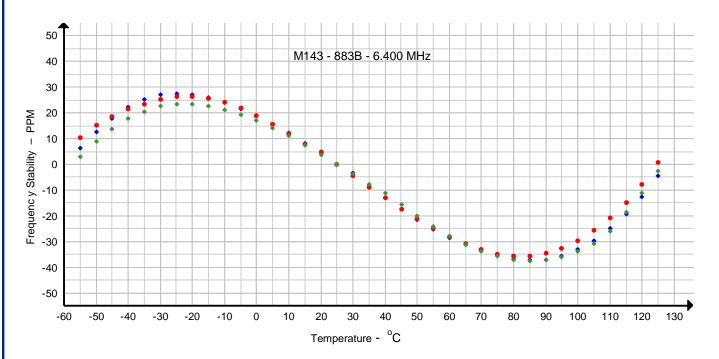
 $C_L=20$ PF, Includes Probe Capacitance $R_L=270$ Ohms; $R_S=6$ K Ohms All Diodes are 1N4148 or Equivalent

E/D (Enable/Disable) Input has an internal pull-up resistor. It can be left floating or connected to Vdd.

TTL Output Waveform



Typical Freq. Stability Vs. Temperature



Rev 09/15 Page 4 of 4